IOWA FOOD BANK ASSOCIATION

The State of Hunger in Iowa



Agenda

- Association of Iowa Food Banks
- Hunger in Iowa: By the Numbers
- Hunger in Iowa: Behind the Numbers
- Addressing the Issue



Iowa Food Bank Association

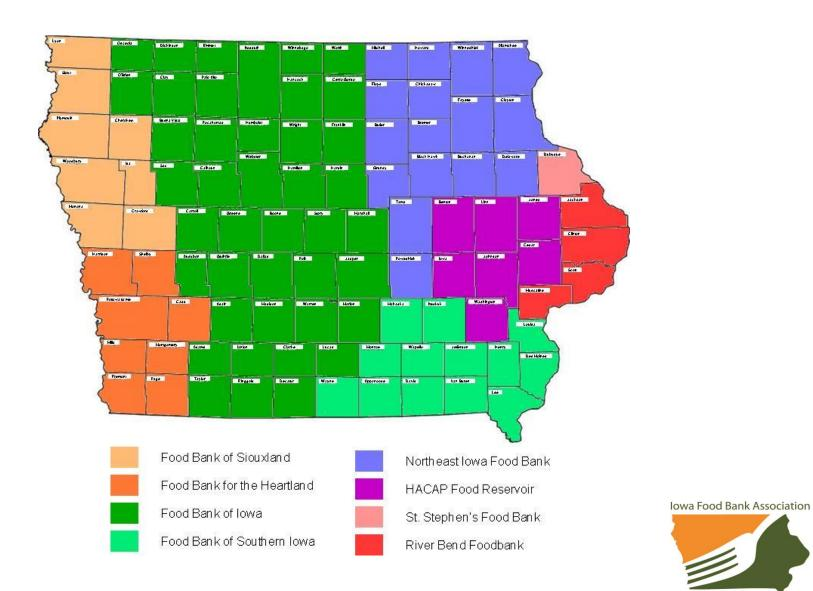
Mission: coordinate efforts to alleviate hunger by supporting Feeding America food banks that serve Iowa

- Policy and Advocacy
- Food and Fund Procurement
- Disaster Preparedness
- Food Assistance Outreach
- Collaboration and Unification



Feeding lowa

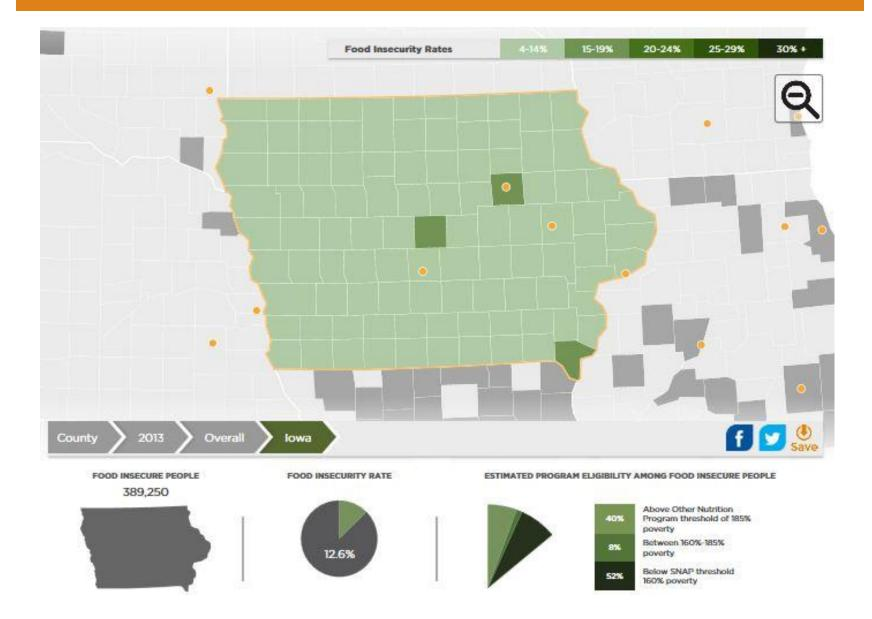
Iowa Food Bank Association

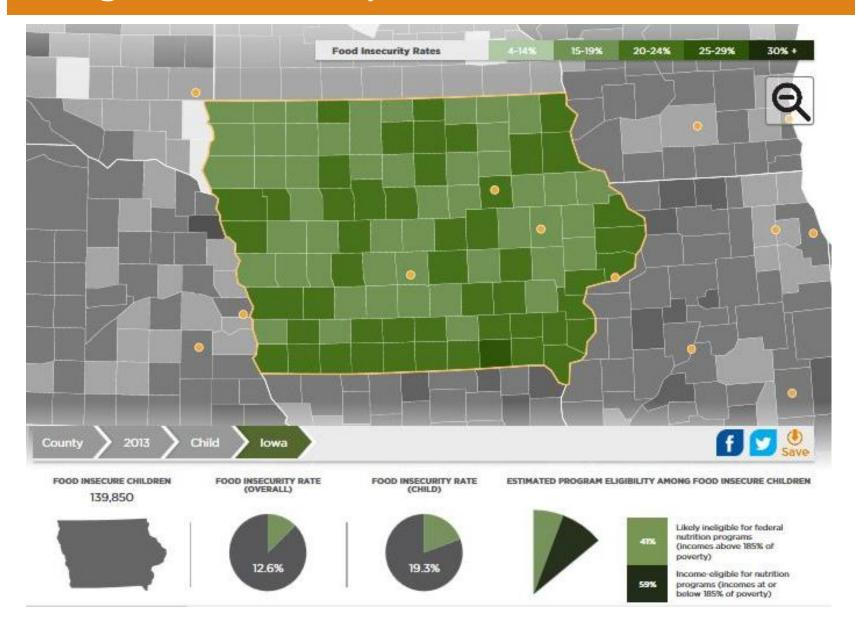


HUNGER IN IOWA

By the Numbers





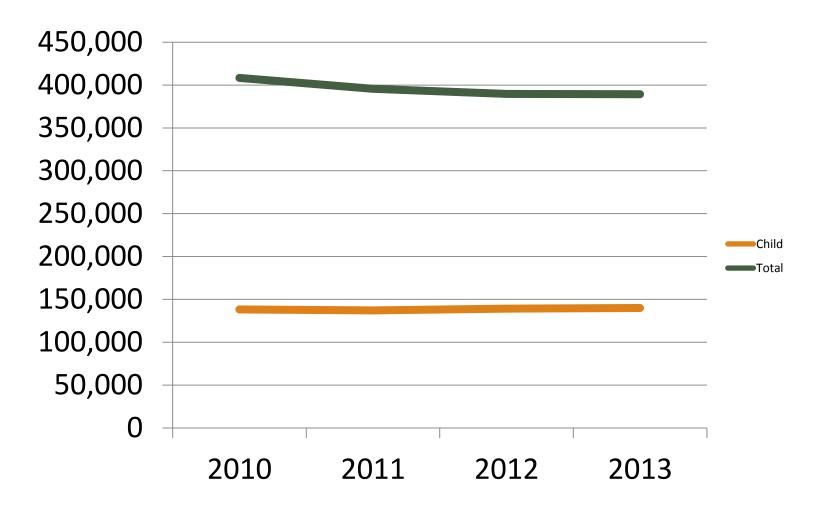


Food-Insecurity as reported past four years

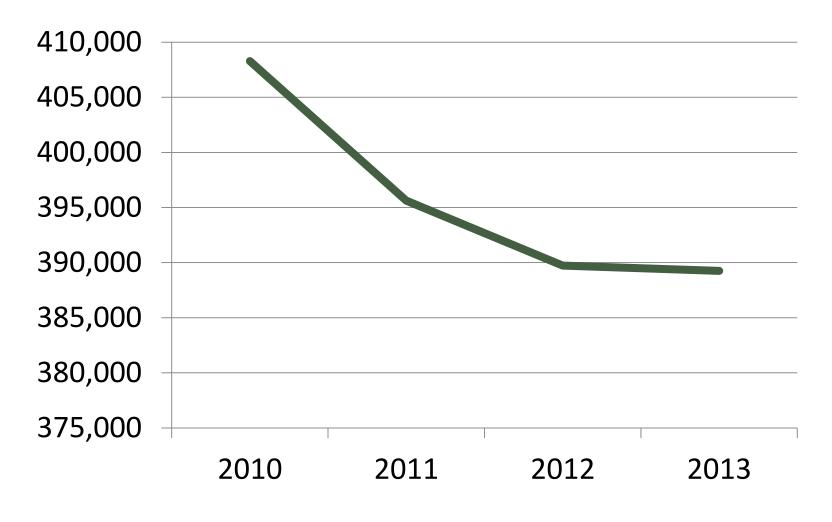
	Child	Total
2010	138,340	408,280
2011	137,120	395,620
2012	139,200	389,730
2013	139,850	389,250

^{*}Numbers released two years after data collected

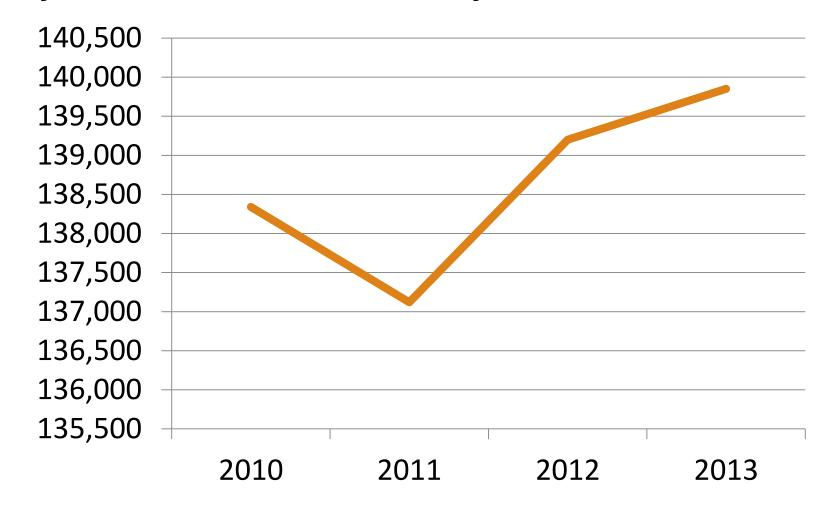
4-year Comparison: Total and Child



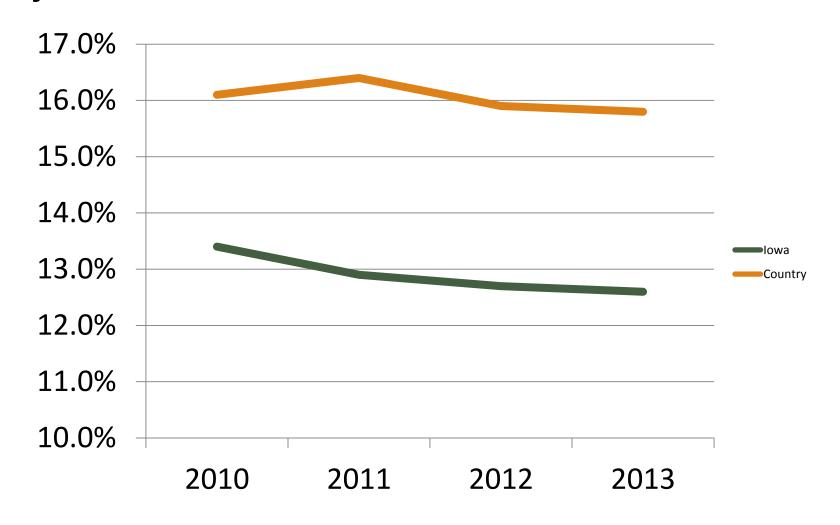
4-year Total Food-Insecurity in Iowa



4-year Child Food-Insecurity in Iowa



4-year Iowa vs. United States



STATE OF HUNGER IN IOWA

Behind the Numbers



Hunger in Iowa: The Rest of the Story

Current Challenges and Trends

- Reliability of media reports
- Face of Hunger? look around you
 - Grandparents raising kids
 - Working families
 - Retirees
- Medical bills
- Cheap food not cheap anymore
- Low-wage jobs



ADDRESSING THE ISSUE



Addressing the Issue

Iowa Food Bank Programs

Food Distribution, Kids Café, Elderly Nutrition Programs, Community Gardens, Backpack Programs, Summer Food Service Programs, Mobile Food Pantries, School Pantries

Collaboration and Unification

Hard Work and Dedication

Advocacy



For More Information

Cory Berkenes, State Director **Iowa Food Bank Association** cberkenes@iowafba.org

Website: www.iowafba.org

Facebook: Feeding Iowa; Iowa Food Bank Assoc.

Twitter: IowaFBA

Blog: iowafba.wordpress.com









MEASURING FOOD INSECURITY: CHALLENGES FOR SMALL AREAS

Liesl Eathington Department of Economics Iowa State University leathing@iastate.edu





Poverty And Food Needs

Polk County, Iowa

Poverty and food insecurity impact the welfare of individuals, families, and communities. This profile describes indicators of poverty, food insecurity, and other measures of general economic well-being in Polk County, Iowa.



Poverty

People living in poverty have annual incomes insufficient to meet their basic needs. The Federal government determines the poverty status of individuals and families using money income thresholds that vary by family size. The thresholds are based on three times the cost of a minimum food diet. See Page 11 for current Federal poverty guidelines.

The incidence of poverty varies among individuals and families with different socio-economic characteristics. Table 1 (following page) displays poverty rates by age, race and ethnicity, work experience, and family type in Polk County and the state. The data describe average poverty characteristics during a five-year survey measurement period.

For each poverty measure, Table 1 includes a point estimate and a margin of error (MOE) value associated with that estimate. Adding and subtracting the margin of error to the point estimate yields a confidence interval that is 90% likely to contain the actual number or percentage of individuals or families in poverty.

Contents

Poverty Rates	2
Food Insecurity	3
Food Accessibility	4
Nutrition	5
Program Participation Levels	6
Program Participation Trends	7
Local Income	8
Household Economic Stress	9
Demographic Profile	10
Data Notes	11

99 county reports with dozens of indicators

Originated from collaborative work between ISU Extension, IDPH, and IDHS

Effort now led by Dr. Kimberly Greder, ISU

www.icip.iastate.edu

Audience

- Local public officials
- Non-profits
- Other community groups

Applications

- Raising awareness
- Community development
- Grant-writing







Health and nutrition monitoring

Physical examinations

Diet and health surveys

Example: National Health and Nutrition Examination Survey, National Center for Health Statistics

Food insecurity surveys

Questions specifically addressing ability to meet food needs

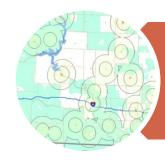
Example: U.S. Department of Agriculture's Household Food Security Report, from Current Population Survey supplement data





Administrative data

program participation levels



Geographic data

• access to food sources

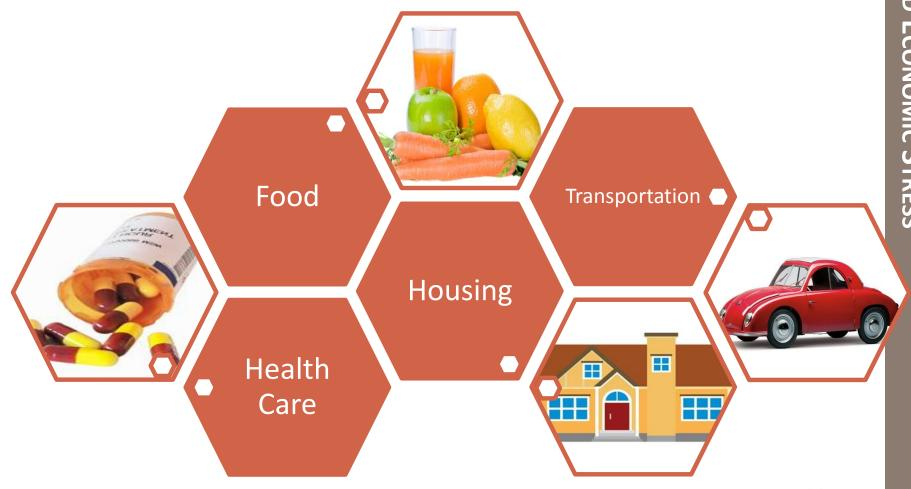
AMERICAN COMMUNITY SURVEY V.S. CENSUS BUREA

Household surveys

• socio-economic status and economic stress









Pros

Cons

Objectivity

Timeliness

Consistency

Reliability

Cost

Politics



U.S. Census
Bureau

U.S.
Department of
Agriculture

National Center for Health Statistics (CDC)

lowa
Department of
Public Health

lowa
Department of
Education



WHAT DOES IT TAKE TO MAKE ENDS MEET IN IOWA?

Lily French
Senior Policy Consultant, Iowa Policy Project
Clinical Assistant Professor, University of Iowa



DOES IT DOES IT TAKE TO MAKE TO MAKE ENDS MEET IN OST OF LIVING IOWA, 2014 EDITION

- •What does a basic, no frills, family budget look like in Iowa?
- •How does this differ by county?
- •How many families do not have the income to meet basic needs?
- •How do work supports help, and what changes need to be made?



	One child*	Two children**			
Familes without health insurance from employer					
Monthly Expenses					
Child care	\$588	\$937			
Clothing & household expenses	317	349			
Food	382	574			
Health care	410	577			
Rent and utilities	783	1,090			
Transportation	532	532			
Monthly total	\$3,012	\$4,059			
Annual Total Basic Expenses	\$36,150	\$48,706			
Income and Taxes					
Before-tax earnings needed	\$42,185	\$57,247			
Less: Income & payroll taxes	(6,314)	(8,587)			
Plus: EITC & other credits	279	47			
Net after-tax income	\$36,150	\$48,706			
Family supporting hourly wage	\$21.09	\$28.62			
Families with health insurance from employer					
Monthly health care savings	124	192			
Annual Total Basic Expenses	\$34,665	\$46,407			
Before-tax earnings needed	40,015	53,851			
Family supporting hourly wage	\$20.01	\$26.93			
* Age 2 to 4 **One age	2-4, one age	e 6-10			

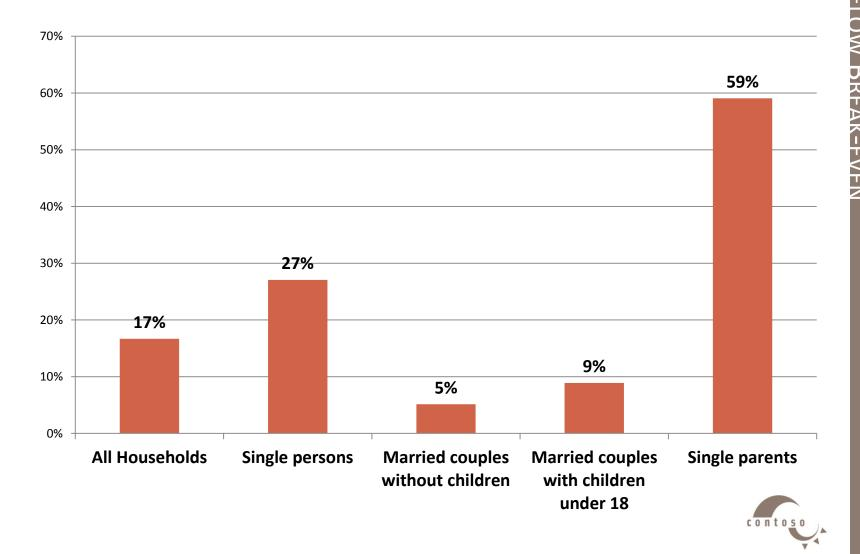
TWO-PARENT FAMILIES, TWO CHILDREN* (POLK, DALLAS & WARREN COUNTIES)

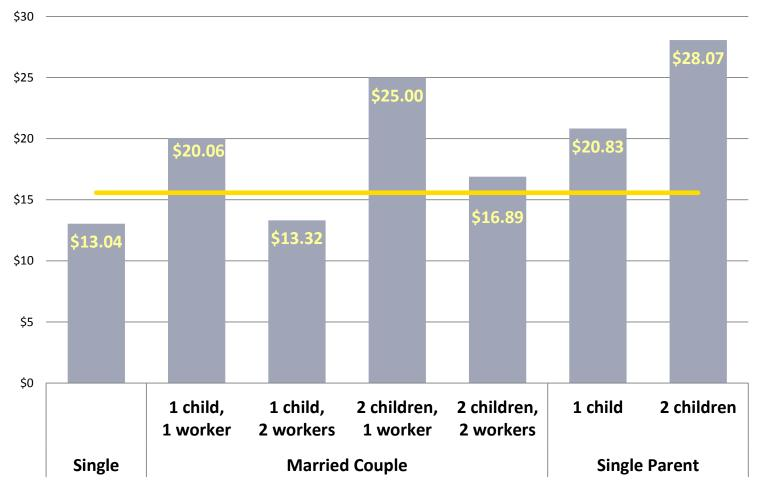
BASIC FAMILY BUDGETS:

One Works Both Work Familes without health insurance from employer **Monthly Expenses** Child care \$0 \$937 Clothing & household expenses 403 403 Food 765 765 Health care 860 860 Rent and utilities 1,090 1,090 Transportation 532 798 Monthly total \$3,651 \$4,854 \$58,244 **Annual Total Basic Expenses** \$43,809 **Income and Taxes** Before-tax earnings needed \$50,100 \$67,751 Less: Income & payroll taxes (6,327)(9,566)Plus: EITC & other credits 36 59 \$43,809 Net after-tax income 58,244 \$25.05 \$16.94 Family supporting hourly wage Families with health insurance from employer Monthly health care savings 439 439 **Annual Total Basic Expenses** \$38,546 \$52,980 Before-tax earnings needed \$40,293 60,533 \$20.15 \$15.13 Family supporting hourly wage *One child age 2-4, one age 6-10 contos

On www.iowapolicyproject.org: Go to your county and click for Cost of Living table

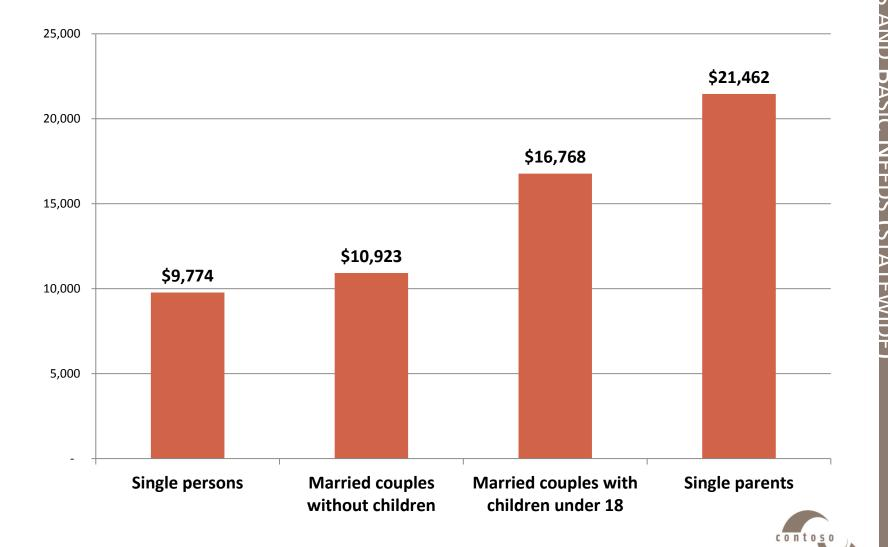


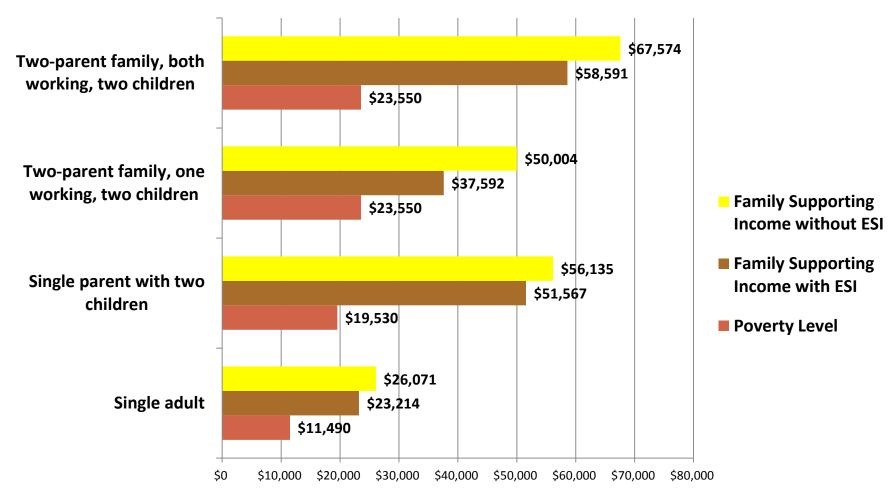




Median Wage: \$15.57

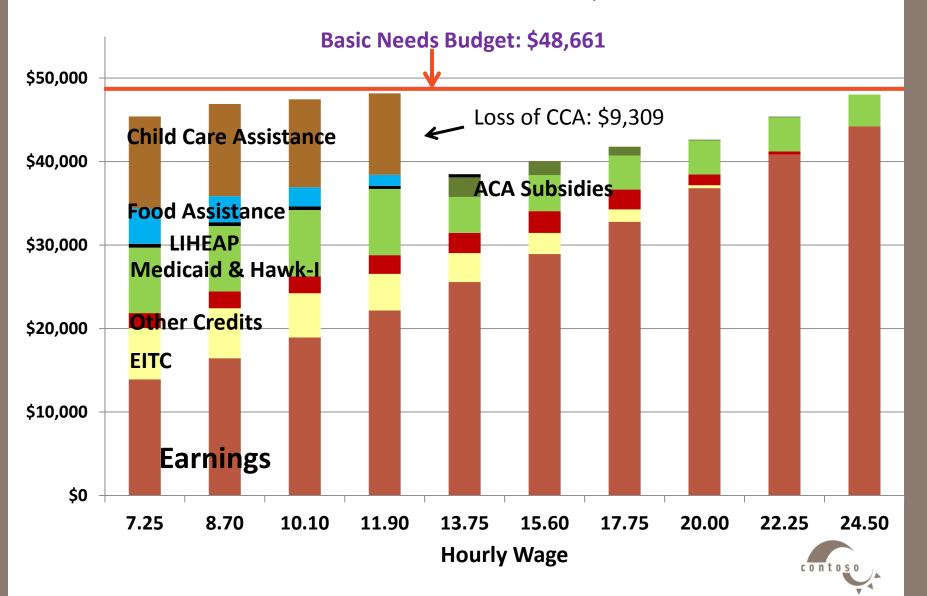












Peter Fisher

Research Director

pfisher@iowapolicyproject.org

Lily French

Senior Policy Consultant

lily-french@uiowa.edu



319-338-0773

www.iowapolicyproject.org

